RCLDR-DS550-4U-A **Double Section Wall Mount Cabinet Data Sheet**



Designed to house rack mount equipment for cabling, telecommunications, IT, industrial and home installations, RCLDR-DS550-4U-A series is supplied assembled-packed, which eases access to the installation site while reducing logistics costs and providing greater protection during transit.

- Toughened glass front door
- Reliable and rigid construction ensure max 60KG static loading capacity

RCLDR-DS550-4U-A series wall mouted cabinet is of perfect structure, and extremely easy for assembling.

- Top Cover with Fans (Optional)
- 120mm*120mm fans can be preinstalled on the top cover

Removable Side Panel

- Removable side panel simplifies your installtion of accessories and montioring of IT Equipment
- Reinforcing Triangle Metal in the Corner
- Reinforcing triangle metal in each corner to make the struture of the rack more solid

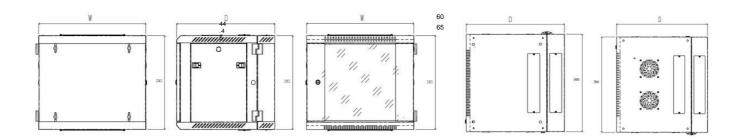
Easy Cable Entry

- Cable entry on both of top cover and bottom panel
- Back side with easily punched cable entries

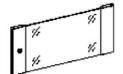
Wall Mounted Cabinet(Double Section)

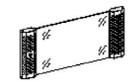
S/N	Specification	Quantity
1	Frame	2
2	Horizontal bracket	4
3	Vertical rail	4
4	Top cover	1
5	Bottom panel	1
6	Front door	1
7	Rear swing frame	1
8	Side panel	2
9	Cable entry	1

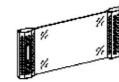
Main Dimension

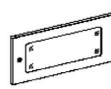


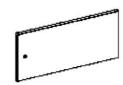
Optional Doors











Door: Tempered glass Lock: Small Round

Door: Tempered glass with vented holes Lock: Small Round Door: Tempered glass with vented holes Lock: Spring

Door: Tempered glass Lock: Small Round



Part Number B								
Part Number Ex	kample	Description						
RCLDR-DS550	4U-A							
w	В	D	S	6	5	09	0	В
			Poduct Code	600mm (W)	550mm (D)	04U Capacity	Door Style	Color

Part Number	Capacity (U)	Width	Depth	Assembled Height	Box Dimension
RCLDR-DS6504U-A	4	600 mm	550 mm	300 mm	620x530x320mm
Note: Hardware:10 sets cage	nuts, B for Black, G for Gre	еу			
Optional Accessories					
Fixed Shelf	Cable Mana	 Cable Management 		nagement	
 Sliding Shelf 	Cooling Sol	ution	PDU		

The dimensions and specifications in this document are for reference purposes only and are subject to change without notice.

Consult www.leadersystems.com.au for the latest dimensions and design specifications.

